


Edit Item

Click on an **item** in your Vault List.

VaultsSendToolsReportsShared vaults

PD ▾

FILTERS

Search vault

▼ All vaults

My vault

MyShared

Team

+ New shared vault

▼ All items

★ Favorites

🕒 Login

💳 Card

👤 Identity

📝 Secure note

▼ Folders

📁 Work

All vaults

+ New item


☐ All

Name

Owner

⋮


☐

Alarm Code

MyShared

⋮


☐

Important Note

Me

⋮



☐

vault-trial-37580.trustelem.com
joe.bloggs

Me

⋮


☐

Work Email 

Me

⋮

☐

Work Visa
*2122

Me

⋮

This opens the item in the **Edit Screen**.

EDIT ITEM

×

Name

Work Email

Folder

Work

Username

joe.bloggs

Password

.....

Authenticator key (TOTP)

15

URI 1

https://www.mywork.com/email

Match detection

Default match detection

⊕ New URI

Notes

Save

Cancel

★

Make changes to your item and click the **Save** button to save your changes.

If you decide not to save your changes, click the **Cancel** button to close the Edit Screen.